



TOTAL SPACE AVAILABLE



TWO CLASS A INDUSTRIAL BUILDINGS FOR LEASE IN SAN MARCOS, TEXAS









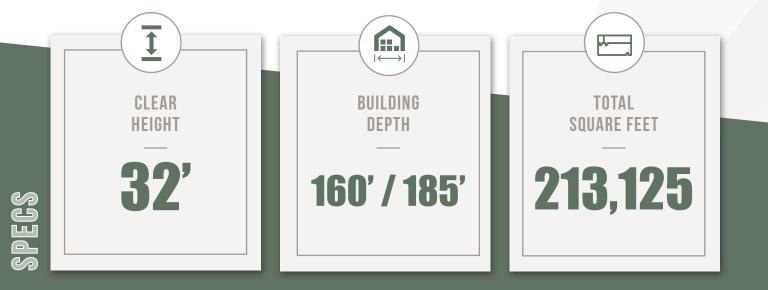
**213,125** square feet of Class A shallow-bay, logistics space designed to serve small businesses throughout Central Texas



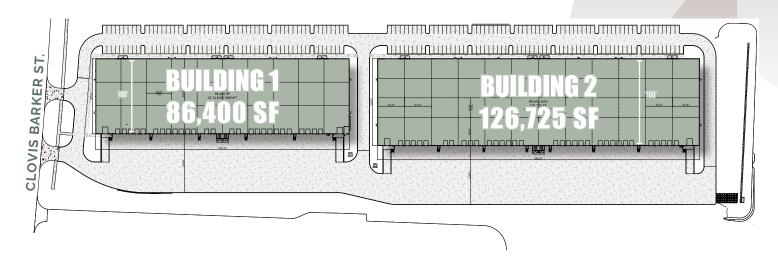
**Strategically positioned along Interstate 35** and located 30-miles or less from both Austin and San Antonio, offering access to nearly 5 million residents within an approximate 1.5-hour drive of the project.



Two speculative, shallow-bay, rear-load configurated buildings with submarket leading 32' clear heights, ample car parking, and a state-of-the-art design



## SITE PLAN



Square Footage	86,400
Configuration	Rear-Load
Clear Height	32'
Drive-in Ramps	2
Dock Doors	27
<b>Building Depth</b>	160'
Truck Court	125'
Parking	1.25 / 1,000 SF (107 spaces)
Typical Bay	54' × 50'
Speed Bay	60'
Sprinkler	ESFR

Square Footage	126,725
Configuration	Rear-Load
Clear Height	32'
Drive-in Ramps	2
Dock Doors	33
<b>Building Depth</b>	185'
Truck Court	125'
Parking	1.00 / 1,000 SF (126 spaces)
Typical Bay	57' × 42'
Speed Bay	60'
Sprinkler	ESFR

## **TRANSWESTERN**

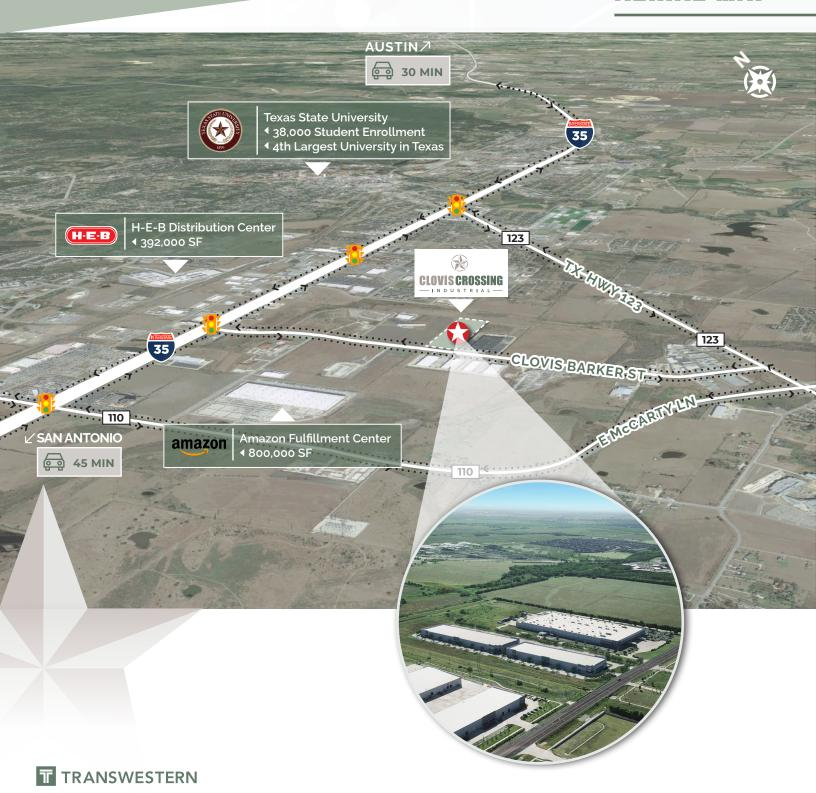






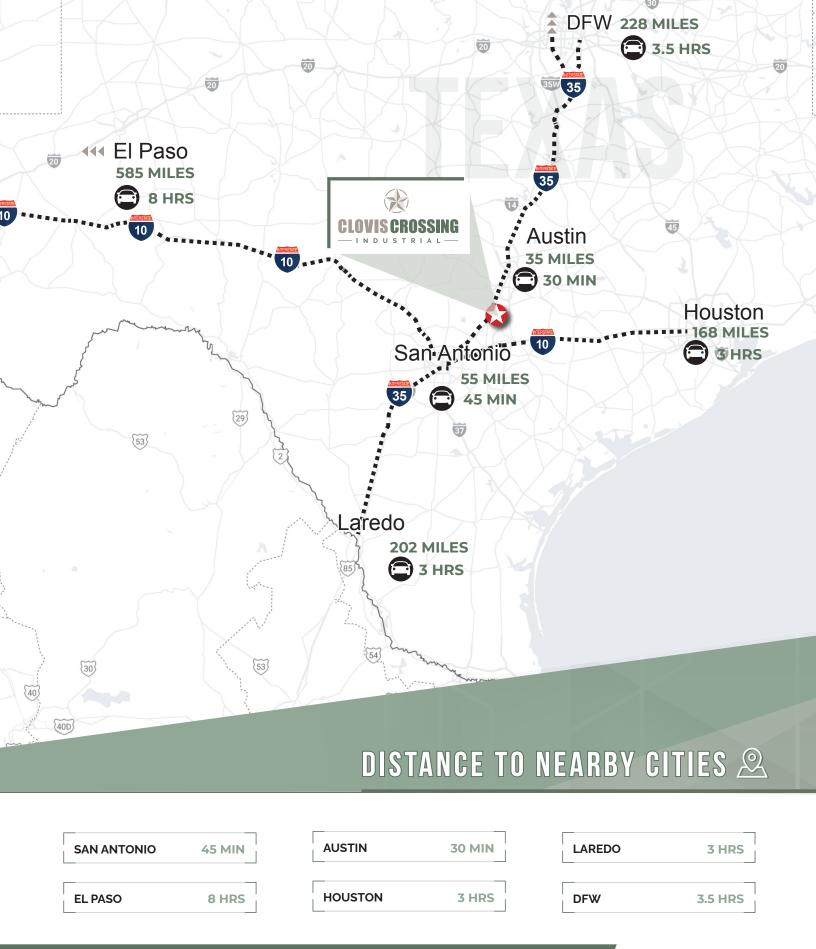


## AERIAL MAP



CONTACT INFO Carter Thurmond 210.255.0644 Carter.Thurmond@transwestern.com Nash Frisbie
512.314.5204
Nash.Frisbie@transwestern.com







// Nash Frisbie 512.314.5204 Nash.Frisbie@transwestern.com

